Probabilistic Belief Embedding for Large-scale Knowledge Population

MIAO FAN, Department of Computer Science and Technology, Tsinghua University QIANG ZHOU, Department of Computer Science and Technology, Tsinghua University ANDREW ABEL, School of Natural Sciences, University of Stirling THOMAS FANG ZHENG, Department of Computer Science and Technology, Tsinghua University RALPH GRISHMAN, Courant Institute of Mathematical Sciences, New York University

This paper contributes a novel embedding model which estimates the probability of each candidate belief $\langle h,r,t,m\rangle$ in a large-scale knowledge repository via simultaneously learning distributed representations for entities (h and t), relations (r), and the words in relation mentions (m). It facilitates knowledge population by means of simple vector operations to discover new beliefs. Given an imperfect belief, we can not only infer the missing entities, predict the unknown relations, but also tell the plausibility of the belief, just leveraging the learnt embeddings of remaining evidences. To demonstrate the scalability and the effectiveness of our model, we conduct experiments on several large-scale repositories which contain millions of beliefs from WordNet, Freebase and NELL, and compare it with other cutting-edge approaches via competing the performances assessed by the tasks of entity inference, relation prediction and triplet classification with their respective metrics. Extensive experimental results show that the proposed model outperforms the state-of-the-arts with significant improvements.

CCS Concepts: • Computing methodologies \rightarrow Reasoning about belief and knowledge; Probabilistic reasoning; • Information systems \rightarrow Information extraction;

Additional Key Words and Phrases: Knowledge population, belief emebdding, entity inference, relation prediction, triplet classification

ACM Reference Format:

Miao Fan, Qiang Zhou, Andrew Abel, Thomas Fang Zheng and Ralph Grishman, 2015. Probabilistic Belief Embedding for Large-scale Knowledge Population. *ACM Trans. Knowl. Discov. Data.* 9, 4, Article 1 (August 2015), 21 pages.

DOI: 0000001.0000001

1. INTRODUCTION

Information extraction [Grishman 1997; Sarawagi 2008] has drawn much attention in recent years because of the explosive growth in the number of web pages. It is the study of extracting structured beliefs from unstructured online texts to populate knowledge bases. Thanks to the long-term efforts made by experts, crowdsouring and even

This work is the extended and comprehensive version of [Fan et al. 2015]. It is supported by National Program on Key Basic Research Project (973 Program) under Grant 2013CB329304 and National Science Foundation of China (NSFC) under Grant No. 61373075

Author's addresses:

M. Fan, Q. Zhou and T.F. Zheng: Center for Speech and Language Technologies, Division of Technical Innovation and Development, Tsinghua National Laboratory for Information Science and Technology, Department of Computer Science and Technology, Tsinghua University, 100084, Beijing, China.

A. Abel: Computing Science and Mathematics, School of Natural Sciences, Room 4B59, Cottrell Building, University of Stirling, Stirling FK9 4LA, U.K.

R. Grishman: 715 Broadway, Proteus Group, Computer Science Department, Courant Institute of Mathematical Sciences, New York University, 10003, NY, U.S.A.

Permission to make digital or hard copies of all or part of this work for personal or classroom use is granted without fee provided that copies are not made or distributed for profit or commercial advantage and that copies bear this notice and the full citation on the first page. Copyrights for components of this work owned by others than ACM must be honored. Abstracting with credit is permitted. To copy otherwise, or republish, to post on servers or to redistribute to lists, requires prior specific permission and/or a fee. Request permissions from permissions@acm.org.

© 2015 ACM. 1556-4681/2015/08-ART1 \$15.00

DOI: 0000001.0000001

1:2 M. Fan et al.

machine learning techniques, several web-scale knowledge repositories, such as Wordnet¹, Freebase² and NELL³, have been built. Among these knowledge repositories, WordNet [Miller 1995] and Freebase [Bollacker et al. 2007; Bollacker et al. 2008] follow the RDF format [Klyne and Carroll 2005] that represents each belief as a triplet, i.e. $\langle head\ entity, relation, tail\ entity \rangle$, but NELL [Carlson et al. 2010a] goes a step further to extend each triplet with a relation mention which is a snatch of extracted free text to indicate the corresponding relation. Here we take a belief recorded in NELL as an example: $\langle city: caroline, citylocatedinstate, stateor province: maryland, county\ and\ state\ of \rangle$, in which county and state of is the mention between the head entity city: caroline, and the tail entity stateor province: maryland, to indicate the relation citylocatedinstate. In some cases, NELL also provides the confidence of each belief automatically learnt by machines.

Although we have gathered colossal quantities of beliefs, state-of-the-art work [West et al. 2014] reports that our knowledge bases are far from complete. For instance, nearly 97% persons in Freebase have no records about their parents, whereas we human beings can still find the clue of their immediate family for most of the Freebase persons via searching on the web and looking up their Wiki. To populate the incomplete knowledge repositories assisted by computers, scientists either compete the performance of relation extraction between two named entities on manually annotated text datasets, such as ACE⁴ and MUC⁵, or look for effective approaches on improving the accuracy of link prediction within the knowledge graphs constructed by the repositories without using extra free texts.

Recently, studies on text-based knowledge population have benefited a lot from a grateful paradigm called distantly supervised relation extraction (DSRE [Mintz et al. 2009]) which bridges the gap between structured knowledge bases and unstructured free texts. It alleviates the labor of manual annotation by means of automatically aligning each triplet $\langle h, r, t \rangle$ from knowledge bases to the corresponding relation mention m in free texts. However the latest research [Fan et al. 2014] points out that DSRE still suffers from the problem of sparse and noisy features. Although Fan et al. fix the issue to some extent via leveraging the low-dimensional matrix factorization, the approach could not handle large-scale datasets as discussed in their academic article [Fan et al. 2014].

Fortunately, the knowledge embedding techniques [Bordes et al. 2011; Bordes et al. 2014] enlighten us to encode the high-dimensional sparse features into low-dimensional distributed representations. A simple but effective model is TransE [Bordes et al. 2013] which trains a vector representation for each entity and relation in large-scale knowledge bases without considering any text information. Even though Weston et al. [Weston et al. 2013], Wang et al. [Wang et al. 2014a] and Fan et al. [Fan et al. 2015] broaden this field by adding word embeddings, there is still no comprehensive and elegant model that can integrate such large-scale heterogeneous resources to satisfy multiple subtasks of knowledge population including *entity inference*, *relation prediction* and *triplet classification*.

Therefore, we contribute a novel embedding model in this article, which estimates the probability of each candidate belief $\langle h, r, t, m \rangle$ in large-scale repositories. It breaks through the limitation of heterogeneous data, and establishes the connection between the structured knowledge graph and unstructured free texts. The distributed repre-

¹http://wordnet.princeton.edu/

²https://www.freebase.com/

³http://rtw.ml.cmu.edu/rtw/

⁴http://www.itl.nist.gov/iad/mig/tests/ace/

⁵http://www.itl.nist.gov/iaui/894.02/relatedprojects/muc/

sentations for entities (h and t), relations (r), as well as the words in relation mentions (m) are simultaneously learnt within the uniform framework of the probabilistic belief embedding (PBE) we propose. Then knowledge population can be facilitated by means of simple vector operations to discover new beliefs. Given an imperfect belief, we can not only infer the missing entities, predict the unknown relations, but tell the plausibility of the belief as well, just by means of the learnt vector representations of remaining evidences. To prove the effectiveness and the scalability of PBE, we set up extensive experiments on multiple tasks, including entity inference, relation prediction and triplet classification, for knowledge population, and evaluate both our model and the cutting-edge approaches with appropriate metrics on several well-known large-scale repositories, such as WordNet, Freebase and NELL, which contain millions of beliefs. Elaborate results of comparison demonstrate that the proposed model outperforms the state-of-the-arts with significant improvements.

2. RELATED WORK

We generally group the studies of knowledge population into three categories according to the diverse resources they use: text-based knowledge extraction, repository-based knowledge inference and hybrid-based knowledge population. As their individual names imply, the first research community extracts the relations between two recognized entities from text corpora, the second takes advantage of the link patterns within a knowledge graph to infer new triplets, and the third party suggests leveraging both the structure and unstructured information from both the text corpora and the knowledge graph. This paper contributes a novel embedding model for hybrid-based knowledge population, which stands on the boundary between the second and the third research communities, and we thus conduct experiments that mainly compare our approach with several state-of-the-arts mentioned in Section 2.2 and 2.3.

2.1. Text-based knowledge extraction

There exists a huge amount of unstructured electronic texts on the Web. To better understand these online data, we would like to create an intelligent system that can annotate all the data with the structure of our concerns. Normally, we concern more about the knowledge on relations between named entities. So far, off-the-shelf softwares have been available to help recognize entities in texts, and what we need to further study is to identify the semantic relations between a pair of the annotated entities. But before we learn to extract the relations with supervised learning, we should annotate a portion of the data first, and the paradigms of annotation have two branches as follows.

- 2.1.1. Corpus-based extraction. Traditional approaches compete the performance of relation extraction on the public corpora, including ACE and MUC, which have been annotated by experts already. They choose different features extracted from the texts, like syntactic [Kambhatla 2004], kernel [Zelenko et al. 2003] or semantic parser features [GuoDong et al. 2005], and adopt discriminative classifiers, such as Perceptron and Support Vector Machine (SVM) to help predict the relations. There is a comprehensive survey [Sarawagi 2008] which shows more details about this branch of research.
- 2.1.2. Distantly supervised extraction. Mintz et al. [Mintz et al. 2009] firstly adopt Freebase to distantly supervise Wikipedia to automatically generate annotated corpora. The basic alignment assumption is that if a pair of entities participate in a relation, all sentences that mention these entities in Wikipedia are labeled by the relation name from Freebase. Then we can extract a variety of textual features and learn a multiclass logistic regression classifier. Inspired by multi-instance learning, Riedel et al. [Riedel et al. 2010] relax the strong assumption and replace all sentences with at least

1:4 M. Fan et al.

one sentence. Hoffmann et al. [Hoffmann et al. 2011] point out that many entity pairs have more than one relation. They extend the multi-instance learning framework to the multi-label circumstance. Surdeanu et al. [Surdeanu et al. 2012] propose a novel approach to multi-instance multi-label learning for relation extraction, which jointly models all the sentences in texts and all labels in knowledge bases for a given entity pair. The latest research [Fan et al. 2014] points out that the distant supervision paradigm still suffers from sparse and noisy features. Whereas Fan et al. [Fan et al. 2014] fix the issue by means of the low-dimensional matrix factorization, as discussed in their scholar, the approach could not handle large-scale datasets as well.

2.2. Repository-based knowledge inference

This research community aims at self-inferring new beliefs based on knowledge repositories without extra texts. It has two categories, namely graph-based inference models and embedding-based inference models. The principal differences between them are:

- Symbolic representation v.s. Distributed representation: Graph-based models regard the entities and relations as atomic elements, and represent them in a symbolic framework. In contrast, embedding-based models explore distributed representations via learning a low-dimensional continuous vector representation for each entity and relation.
- Relation-specific v.s. Open-relation: Graph-based models aim to induce rules or paths for a specific relation first, and then infer corresponding new beliefs. On the other hand, embedding-based models encode all relations into the same embedding space and conduct inference without any restriction on some specific relation.
- *2.2.1. Graph-based Inference.* Graph-based inference models generally learn the representation for specific relations from the knowledge graph.

N-FOIL [Quinlan and Cameron-Jones 1993] learns first order Horn clause rules to infer new beliefs from the known ones. So far, it has helped to learn approximately 600 such rules. However, its ability to perform inference over large-scale knowledge repositories is currently still very limited.

PRA [Lao and Cohen 2010; Lao et al. 2011; Gardner et al. 2013] is a data-driven random walk model which follows the paths from the head entity to the tail entity on the local graph structure to generate non-linear feature combinations representing the labeled relation, and uses logistic regression to select the significant features which contribute to classifying other entity pairs belonging to the given relation.

2.2.2. Embedding-based Inference. Embedding-based inference models usually design various scoring functions $f_r(h,t)$ to measure the plausibility of a triplet $\langle h,r,t\rangle$. The lower the dissimilarity of the scoring function $f_r(h,t)$ is, the higher the compatibility of the triplet will be.

Unstructured [Bordes et al. 2013] is a naive model which exploits the occurrence information of the head and the tail entities without considering the relation between them. It defines a scoring function $||\mathbf{h} - \mathbf{t}||$, and this model obviously can not discriminate a pair of entities involving different relations. Therefore, Unstructured is commonly regarded as the baseline approach.

Distance Model (SE) [Bordes et al. 2011] uses a pair of matrices (W_{rh}, W_{rt}) , to characterize a relation r. The dissimilarity of a triplet is calculated by $||W_{rh}\mathbf{h} - W_{rt}\mathbf{t}||_1$. As pointed out by Socher et al. [Socher et al. 2013], the separating matrices W_{rh} and W_{rt} weaken the capability of capturing correlations between entities and corresponding relations, even though the model takes the relations into consideration.

Single Layer Model, proposed by Socher et al. [Socher et al. 2013] thus aims to alleviate the shortcomings of the *Distance Model* by means of the nonlinearity of a single

layer neural network $g(W_{rh}\mathbf{h} + W_{rt}\mathbf{t} + \mathbf{b}_r)$, in which g = tanh. The linear output layer then gives the scoring function: $\mathbf{u}_r^T g(W_{rh}\mathbf{h} + W_{rt}\mathbf{t} + \mathbf{b}_r)$.

Bilinear Model [Sutskever et al. 2009; Jenatton et al. 2012] is another model that tries to fix the issue of weak interaction between the head and tail entities caused by *Distance Model* with a relation-specific bilinear form: $f_r(h,t) = \mathbf{h}^T W_r \mathbf{t}$.

Neural Tensor Network (NTN) [Socher et al. 2013] designs a general scoring function: $f_r(h,t) = \mathbf{u}_r^T g(\mathbf{h}^T W_r \mathbf{t} + W_{rh} \mathbf{h} + W_{rt} \mathbf{t} + \mathbf{b}_r)$, which combines the Single Layer Model and the Bilinear Model. This model is more expressive as the second-order correlations are also considered into the nonlinear transformation function, but the computational complexity is rather high.

TransE [Bordes et al. 2013] is a canonical model different from all the other prior arts, which embeds relations into the same vector space of entities by regarding the relation r as a translation from h to t, i.e. h + r = t. It works well on the beliefs with ONE-TO-ONE mapping property but performs badly on multi-mapping beliefs. Given a series of facts associated with a ONE-TO-MANY relation r, e.g. $\langle h, r, t_1 \rangle, \langle h, r, t_2 \rangle, ..., \langle h, r, t_m \rangle$, TransE tends to represent the embeddings of entities on the MANY-side extreme close to each other which are hardly discriminated.

TransM [Fan et al. 2014] leverages the structure of the whole knowledge graph, and adjusts the learning rate which is specific to each relation based on the multiple mapping property of the relation.

TransH [Wang et al. 2014b] is the state of the art approach as far as we know. It improves *TransE* by modeling a relation as a hyperplane, which makes it more flexible with regard to modeling beliefs with multi-mapping properties.

2.3. Hybrid-based knowledge population

Due to the diverse feature spaces between unstructured texts and structured beliefs, the challenge of connecting natural language and knowledge turns out to project the features into the same space and to merge them together for knowledge population. Fan et al. [Fan et al. 2015] have recently proposed that they can jointly learn the embedding representations for both relations and mentions to predict unknown relations between entities in NELL. However, the functionality of their latest method limits to the relation prediction task, as the correlations between entities and relations are ignored. Therefore, we look forward to a comprehensive model that can simultaneously consider entities, relations and even the relation mentions, and can integrate the heterogeneous resources to support multiple subtasks of knowledge population, such as entity inference, relation prediction and triplet classification.

3. THEORY

The intuition of the subsequent theory is that: Not each belief we have learnt, i.e. $\langle head\ entity, relation, tail\ entity, mention \rangle$ abbreviated as $\langle h, r, t, m \rangle$, is perfect and complete enough [Fan et al. 2015]. We thus explore modeling the probability of each belief, i.e. Pr(h,r,t,m). It is assumed that Pr(h,r,t,m) is collaboratively influenced by Pr(h|r,t), Pr(t|h,r) and Pr(r|h,t,m), where Pr(h|r,t) stands for the conditional probability of inferring the head entity h given the relation r and the tail entity t, t given the head entity t and the relation t, and t and t and the tail entity t given the head entity t and the relation t between the head entity t and the tail entity t with the relation mention t extracted from free texts. Therefore, we define that the probability of a belief equals to the geometric mean of t and t and t and t as shown in the subsequent equation,

$$Pr(h,r,t,m) = \sqrt[3]{Pr(h|r,t)Pr(r|h,t,m)Pr(t|h,r)}.$$
 (1)

1:6 M. Fan et al.

Suppose that we have a certain repository Δ , such as WordNet, which contains thousands of beliefs validated by experts. The learning object is intuitively set to maximize \mathcal{L}_{max} , where

$$\mathcal{L}_{max} = \prod_{\langle h, r, t, m \rangle \in \Delta} Pr(h, r, t, m). \tag{2}$$

In most cases, we can automatically build much larger but imperfect knowledge bases as well via crowdsouring (Freebase) and machine learning techniques (NELL). However, each belief of NELL has a confidence-weighted score c to indicate its plausibility to some extent. Therefore, we propose an alternative goal which aims at minimizing \mathcal{L}_{min} , in which

$$\mathcal{L}_{min} = \prod_{\langle h, r, t, m, c \rangle \in \Delta} \frac{1}{2} [Pr(h, r, t, m) - c]^2.$$
 (3)

To facilitate the optimization progress, we prefer using the loglikelihood of \mathcal{L}_{max} and \mathcal{L}_{min} , and the learning targets can be further processed as follows,

$$\arg \max_{h,r,t,m} \log \mathcal{L}_{max}$$

$$= \arg \max_{h,r,t,m} \sum_{\langle h,r,t,m\rangle \in \Delta} \log Pr(h,r,t,m)$$

$$= \arg \max_{h,r,t,m} \sum_{\langle h,r,t,m\rangle \in \Delta} \frac{1}{3} \left[\log Pr(h|r,t) + \log Pr(r|h,t,m) + \log Pr(t|h,r) \right];$$
(4)

$$\underset{h,r,t,m}{\operatorname{arg min}} \log \mathcal{L}_{min}$$

$$= \underset{h,r,t,m}{\operatorname{arg min}} \sum_{\langle h,r,t,m,c\rangle \in \Delta} [\log Pr(h,r,t,m) - \log c]^{2}$$

$$= \underset{h,r,t,m}{\operatorname{arg min}} \sum_{\langle h,r,t,m,c\rangle \in \Delta} \frac{1}{2} \{ \frac{1}{3} [\log Pr(h|r,t) + \log Pr(r|h,t,m) + \log Pr(t|h,r)] - \log c \}^{2}.$$
(5)

The advantage of the conversions above is that we can separate the factors out, compared with Equation (1), and what left for us is to figure out the approaches on modeling Pr(h|r,t), Pr(r|h,t,m) and Pr(t|h,r).

Pr(r|h,t,m) leverages the evidences from two different resources to predict the relation. If the concurrence of the two entities (h and t) in knowledge bases is independent of the appearance of the relation mention m from free texts, we can factorize Pr(r|h,t,m) as shown by Equation (6):

$$Pr(r|h,t,m) = Pr(r|h,t)Pr(r|m).$$
(6)

Then we need to consider formulating Pr(h|r,t), Pr(r|h,t), Pr(t|h,r) and Pr(r|m), respectively.

Figure 1(a) illustrates the traditional way of recording knowledge as triplets. The triplets $\langle h, r, t \rangle$ can construct a knowledge graph in which entities (h and t) are nodes and the relation (r) between them is a directed edge from the head entity (h) to the tail entity (t). This kind of symbolic representation, whilst being very efficient for storing, is not flexible enough to statistical learning approaches [Bordes et al. 2011]. But once we project each elements, including entities and relations in the knowledge repository,

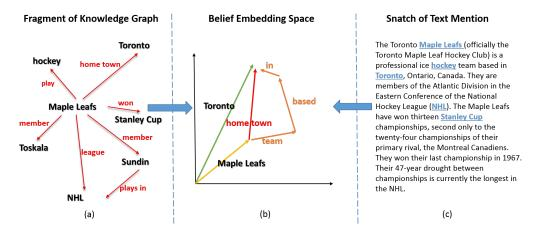


Fig. 1. The whole framework of belief embedding. (a) shows a fragment of knowledge graph; (c) is a snatch of Wiki which describes the knowledge graph of (a); (b) illustrates how the belief $\langle Maple\ Leafs, home\ town, Toronto, team\ based\ in \rangle$ is projected into the same embedding space.

into the same embedding space, we can use

$$\mathscr{D}(h, r, t) = -||\mathbf{h} + \mathbf{r} - \mathbf{t}|| + \alpha, \tag{7}$$

a simple vector operation to measure the distance between $\mathbf{h}+\mathbf{r}$ and \mathbf{t} , in which h, r and t are encoded in d dimensional vectors, and α is the bias parameter. To estimate the conditional probability of appearing t given h and r, i.e. Pr(t|h,r), however, we need to adopt the softmax function t0 as follows,

$$Pr(t|h,r) = \frac{\exp^{\mathscr{D}(h,r,t)}}{\sum_{t'\in E_t} \exp^{\mathscr{D}(h,r,t')}},$$
(8)

where E_t is the set of tail entities which contains all possible entities t' appearing in the tail position. Similarly, we can regard Pr(h|r,t) and Pr(r|h,t) as

$$Pr(h|r,t) = \frac{\exp^{\mathscr{D}(h,r,t)}}{\sum_{h' \in E_h} \exp^{\mathscr{D}(h',r,t)}}$$
(9)

and

$$Pr(r|h,t) = \frac{\exp^{\mathscr{D}(h,r,t)}}{\sum_{r'\in R} \exp^{\mathscr{D}(h,r',t)}},$$
(10)

in which E_h is the set of head entities which contains all possible entities h' appearing in the head position, and R is the set of all candidate relations r'.

One the other hand, Figure 1(c) shows that free texts can provide fruitful contexts between two recognized entities, but the one-hot⁷ feature space is rather high and sparse. Therefore, we can also project each words in relation mentions into the same embedding space of entities and relations. To measure the similarity between the mention m and the corresponding relation r, we adopt inner product of their embeddings as shown by Equation (11),

$$\mathscr{F}(r,m) = \mathbf{W}^T \phi(m) \mathbf{r} + \beta, \tag{11}$$

⁶http://en.wikipedia.org/wiki/Softmax_function

⁷http://en.wikipedia.org/wiki/One-hot

1:8 M. Fan et al.

where W is the matrix of $\mathbb{R}^{n_v \times d}$ containing n_v vocabularies with d dimensional embeddings, $\phi(m)$ is the sparse one-hot representation of the mention indicating absence or presence of words, $r \in \mathbb{R}^d$ is the embedding of relation r, and β is the bias parameter. Similar to Equation (8), (9) and (10), the conditional probability of predicting relation r given mention m, i.e. Pr(r|m) can be defined as,

$$Pr(r|m) = \frac{\exp^{\mathscr{F}(r,m)}}{\sum_{r'\in R} \exp^{\mathscr{F}(r',m)}}.$$
 (12)

Above all, we can finally model the probability of a belief via jointly embedding the entities, relations and even the words in mentions as demonstrated by Figure 1(b).

4. ALGORITHM

To search for the optimal solutions of Equation (4) and (5), we can use $Stochastic\ Gradient\ Descent^8$ (SGD) to update the embeddings of entities, relations and words of mentions in iterative fashion. However, it costs a lot to compute the normalization terms in Pr(h|r,t), Pr(r|h,t), Pr(t|h,r) and Pr(r|m) according to the their definitions made by Equation (8), (9), (10) and (12) respectively. For instance, if we directly calculate the value of Pr(h|r,t) for just one belief, tens of thousands $\exp^{\mathscr{D}(h',r,t)}$ need to be re-valued, as there are tens of thousands candidate entities h' in E_h .

Enlightened by the work of Mikolov et al. [Mikolov et al. 2013], we have found an efficient approach that adopts negative sampling technique to approximate the conditional probability functions, i.e. Equation (8), (9), (10) and (12), by being transformed to binary classification problems shown as the subsequent equations respectively,

$$\log Pr(h|r,t) \approx \log Pr(1|h,r,t) + \sum_{i=1}^{k} \mathbb{E}_{h'_{i}Pr(h' \in E_{h})} \log Pr(0|h'_{i},r,t), \tag{13}$$

$$\log Pr(t|h,r) \approx \log Pr(1|h,r,t) + \sum_{i=1}^{k} \mathbb{E}_{t_{i}'Pr(t' \in E_{t})} \log Pr(0|h,r,t_{i}'), \tag{14}$$

$$\log Pr(r|h,t) \approx \log Pr(1|h,r,t) + \sum_{i=1}^{k} \mathbb{E}_{r'_{i}Pr(r'\in R)} \log Pr(0|h,r'_{i},t),$$
 (15)

$$\log Pr(r|m) \approx \log Pr(1|r,m) + \sum_{i=1}^{k} \mathbb{E}_{r'_{i}Pr(r' \in R)} \log Pr(0|r'_{i},m), \tag{16}$$

where we sample k negative beliefs and discriminate them from the positive case. For the simple binary classification problems mentioned above, we choose the logistic function with the offset ϵ shown in Equation (17) to estimate the probability that the given triplet $\langle h, r, t \rangle$ is correct:

$$Pr(1|h,r,t) = \frac{1}{1 + \exp^{-\mathscr{D}(h,r,t)}} + \epsilon, \tag{17}$$

and with the offset η shown in Equation (18) to tell the probability of the occurrence of r and m:

$$Pr(1|r,m) = \frac{1}{1 + \exp^{-\mathscr{F}(r,m)}} + \eta.$$
 (18)

⁸ http://en.wikipedia.org/wiki/Stochastic_gradient_descent

We also display the framework of PBE learning algorithm written in pseudocode as shown by Algorithm 1.

```
ALGORITHM 1: The Learning Algorithm of Probabilistic Belief Embedding Input:
```

```
Training set \Delta = \{(h, r, t, m, c)\}, entity set E, relation set R, vocabulary set V
    of relation mentions; dimension of embeddings d, number of negative samples k,
    learning rate \gamma, maximum epoches n; the bias \alpha and \beta, the offset \epsilon and \eta.
    /*Initialization*/
 1: foreach e \in E do
       \mathbf{e} := \mathbf{Uniform}(\frac{-6}{\sqrt{d}}, \frac{6}{\sqrt{d}})
3: end foreach
4: foreach \mathbf{r} \in R do
5: \mathbf{r} := \mathbf{Uniform}(\frac{-6}{\sqrt{d}}, \frac{6}{\sqrt{d}})
6: end foreach
7: foreach v \in V do
       \mathbf{v} := \mathbf{Uniform}(\frac{-6}{\sqrt{d}}, \frac{6}{\sqrt{d}})
9: end foreach
    /*Training*/
10: i := 0
11: while i < n do
        foreach \langle h, r, t, m, c \rangle \in \Delta do
           foreach j \in \text{range}(k) do
13:
              Negative sampling: \langle h'_j, r, t, m \rangle \in \Delta'_h
14:
             /*\Delta'_h is the set of k negative beliefs replacing h^*/\Delta'_h
             Negative sampling: \langle h, r'_j, t, m \rangle \in \Delta'_r
15:
             /*\Delta'_r is the set of k negative beliefs replacing r^*/
             Negative sampling: \langle h, r, t'_i, m \rangle \in \Delta'_t
16:
             /*\Delta'_t is the set of k negative beliefs replacing t^*/
17:
           end foreach
           Gradient ascent: \sum_{h,r,t,h',r',t',v\in m} \nabla \log Pr(h,r,t,m) according to Equation (4)
18:
          Gradient descent: \sum_{h,r,t,h',r',t',v\in m} \nabla [\log Pr(h,r,t,m) - \log c]^2 according to E-
19:
          quation (5)
          /*Updating embeddings of \langle h, r, t, m \rangle \in \Delta; \langle h', r, t, m \rangle \in \Delta'_h; \langle h, r', t, m \rangle \in
          \Delta'_r; \langle h, r, t', m \rangle \in \Delta'_t with \gamma and the batch gradients derived from Equation
          (13), (14), (15) and (16).*/
        end foreach
20:
21:
       i++
22: end while
```

5. EXPERIMENT

Besides its access to the efficient SGD algorithm, the learnt embeddings by PBE can contribute more effectiveness on multiple subtasks of knowledge population, such as entity inference, relation prediction, and triplet classification.

All the embeddings of h, t, r and v, where $h, t \in E, r \in R$ and $v \in V$.

1:10 M. Fan et al.

— *Entity inference*: Given a wrecked triplet, like $\langle h, r, ? \rangle$ or $\langle ?, r, t \rangle$, the subtask works on inferring the missing entities to complete the triplet.

- *Relation prediction*: Given a pair of entities and the text mentions indicating the semantic relations between them, i.e. $\langle h, ?, t, m \rangle$, this subtask predicts the best relations of the two entities.
- Triplet classification: It tells whether a completed triplet is correct or not $(\langle h, r, t \rangle)$? 1:

5.1. Entity inference

One of the benefits of knowledge embedding is that simple vector operations can apply to entity inference which contributes to knowledge graph completion. For example, if we would like to know which entity $h \in E_h$ is the exact head entity given the relation r and the entity t, we just need to compute the $\arg\max_{h\in E_h} Pr(h|r,t)$, with the help of the entity and relation embeddings. In the meanwhile, $\arg\max_{t\in E_t} Pr(t|h,r)$ will help us to find the best tail entity given the head entity h and the relation r.

5.1.1. Dataset. To demonstrate the wide adaptability of our approach, we prepare four datasets, i.e. NELL-50K, WN-100K, FB-500K and NELL-1M from the repositories of NELL [Carlson et al. 2010b], WordNet [Miller 1995] and Freebase [Bollacker et al. 2007; Bollacker et al. 2008], with varies scales as shown by Table 1. The NELL [Mitchell et al. 2015] designed and maintained by Carnegie Mellon University is an outstanding system which runs 24 hours/day and never stops learning the beliefs on the Web. Since the starting date of January 2010, it has acquired a knowledge repository with over 80 million confidence-weighted beliefs so far. The dataset NELL-50K we adopt, contains about fifty thousand training beliefs from NELL, and each belief has been validated to be true. We also extract a much larger one (NELL-1M) with one million training examples from NELL, where each belief is automatically learnt by machine and weighted ranging (0.5, 1.0). WN-100K is made by experts from WordNet, and owns only 11 kinds of relations but much more entities. Therefore, it is a sparse repository in which fewer entities have connections. The last dataset (FB-500K⁹) we use was released by Bordes et al. [Bordes et al. 2013]. It is a large but dense, crowdsourcing dataset extracted from Freebase, in which almost every two entities have connections, and each belief is a triplet without a confidence score.

	Table I. Statistics of the datasets used for the entity inference task.						
	DATASET	NELL-50K	WN-100K	FB-500K	NELL-1M		
Γ	#(ENTITIES)	29,904	38,696	14,951	82,691		
İ	#(RELATIONS)	233	11	1,345	218		
İ	#(TRAINING EX.)	57,356	112,581	483,142	1,000,000		
İ	#(VALIDATING EX.)	10,710	5,218	50,000	24,864		
İ	#(TESTING EX.)	10,711	21,088	59,071	24,863		

Table I shows the statistics of these four datasets. The statistical characteristic of these datasets are different, which may lead to the variety of tuning parameters.

5.1.2. Metric. For each testing belief, all the other entities that appear in the training set take turns to replace the head entity. Then we get a bunch of candidate triplets. The plausibility of each candidate triplet is firstly computed by various scoring functions, such as Pr(h|r,t) in PBE, and then sorted in ascending order. Finally, we locate

⁹We change the original name of the dataset (**FB15K**), so as to follow the naming conventions in our paper. Related studies on this dataset can be looked up from the website https://www.hds.utc.fr/everest/doku.php? id=en:transe

the ground-truth triplet and record its rank. This whole procedure runs in the same way when replacing the tail entity, so that we can gain the mean results. We use two metrics, i.e. *Mean Rank* and *Mean Hit*@10 (the proportion of ground truth triplets that rank in Top 10), to measure the performance. However, the results measured by those metrics are relatively raw, as the procedure above tends to generate false negative triplets. In other words, some of the candidate triplets rank rather higher than the ground truth triplet just because they also appear in the training set. We thus filter out those triplets to report more reasonable results.

Table II. Entity inference results on the **NELL-50K** dataset. We compared our proposed PBE with the state-of-the-art method TransH and other prior arts mentioned in Section 2.2.

DATASET	NELL-50K				
METRIC	MEAN	MEAN HIT@10			
METRIC	Raw Filter		Raw	Filter	
TransE [Bordes et al. 2013]	2,436 / 29,904	2,426 / 29,904	18.9%	19.6%	
TransM [Fan et al. 2014]	2,296 / 29,904	2,285 / 29,904	20.5%	21.3%	
TransH [Wang et al. 2014b]	2,185 / 29,904	2,072 / 29,904	21.6%	28.8%	
PBE	2,078 / 29,904	1,996 / 29,904	22.5%	26.4%	

Table III. Entity inference results on the **WN-100K** dataset. We compared our proposed PBE with the state-of-the-art method TransH and other prior arts mentioned in Section 2.2.

DATASET	WN-100K			
METRIC	MEAN	MEAN HIT@10		
	Raw	Filter	Raw	Filter
TransE [Bordes et al. 2013]	10,623 / 38,696	10,575 / 38,696	3.8%	4.1%
TransM [Fan et al. 2014]	14,586 / 38,696	13,276 / 38,696	1.8%	2.0%
TransH [Wang et al. 2014b]	12,542 / 38,696	12,463 / 38,696	2.3%	2.6%
PBE	8,462 / 38,696	8,409 / 38,696	9.0%	10.1%

Table IV. Entity inference results on the ${\bf FB\text{-}500K}$ dataset. We compared our proposed PBE with the state-of-the-art method TransH and other prior arts mentioned in Section 2.2.

DATASET	FB-500K			
METRIC	MEAN RANK MEAN			HIT@10
WEIRC	Raw	Filter	Raw	Filter
TransE [Bordes et al. 2013]	243 / 14,951	125 / 14,951	34.9%	47.1%
TransM [Fan et al. 2014]	196 / 14,951	93 / 14,951	44.6%	55.2%
TransH [Wang et al. 2014b]	211 / 14,951	84 / 14,951	42.5%	58.5%
PBE	165 / 14,951	61 / 14,951	50.5%	64.6%

Table V. Entity inference results on the **NELL-1M** dataset. We compared our proposed PBE with the state-of-the-art method TransH and other prior arts mentioned in Section 2.2.

DATASET	NELL-1M					
METRIC	MEAN	MEAN HIT@10				
METRIC	Raw	Filter	Raw	Filter		
TransE [Bordes et al. 2013]	29,059 / 82,691	29,052 / 82,691	6.5%	6.6%		
TransM [Fan et al. 2014]	28,435 / 82,691	28,129 / 82,691	5.4%	5.5%		
TransH [Wang et al. 2014b]	27,455 / 82,691	26,980 / 82,691	7.8%	8.7%		
PBE	7,528 / 82,691	7,485 / 82,691	8.7%	9.0%		

1:12 M. Fan et al.

5.1.3. Performance. We compare PBE with the state-of-the-art TransH, TransM, TransE mentioned in Section 2.2 via evaluating their performances on **NELL-50K**, **WN-100K**, **FB-500K**, and **NELL-1M** datasets. We tune the parameters of each previous model based on the validation set, and select the combination of parameters which leads to the best performance. To make responsible comparisons between PBE and the state-of-the-art approach TransH, we request its authors [Wang et al. 2014b] to re-evaluate their system with all the four datasets and to report the best results. For PBE, we tried several combinations of parameters: $d = \{20, 50, 100\}$, $\gamma = \{0.1, 0.05, 0.01, 0.005\}$, and $norm = \{L_1, L_2\}$, and finally chose d = 50, $\gamma = 0.01$, $norm = L_2$ for **NELL-50K** and **WN-100K** datasets, and d = 100, $\gamma = 0.01$, $norm = L_2$ for **FB-500K** and **NELL-1M** datasets to conduct further experiments.

Table II, III, IV and V demonstrate that *PBE* outperforms all the state-of-the-arts, including *TransE* [Bordes et al. 2013], *TransM* [Fan et al. 2014] and *TransH* [Wang et al. 2014b], and achieves significant improvements on all datasets. Overall, The *relative increments* performed by *PBE* compared with the best results of prior arts under all metrics are as subsequence,

- **NELL-50K**: {Mean Rank Raw: $4.9\% \uparrow$, Hit@10 Raw: $4.2\% \uparrow$, Mean Rank Filter: $3.7\% \uparrow$, Hit@10 Filter: $8.3\% \downarrow$ };
- **WN-100K**: {Mean Rank Raw: 20.3% \uparrow , Hit@10 Raw: 136.8% \uparrow , Mean Rank Filter: 20.5% \uparrow , Hit@10 Filter: 146.3% \uparrow };
- **FB-500K**: {Mean Rank Raw: 15.8% \uparrow , Hit@10 Raw: 27.3% \uparrow , Mean Rank Filter: 13.3% \uparrow , Hit@10 Filter: 10.4% \uparrow };
- **NELL-1M**: {Mean Rank Raw: $72.5\% \uparrow$, Hit@10 Raw: $11.5\% \uparrow$, Mean Rank Filter: $72.2\% \uparrow$, Hit@10 Filter: $3.4\% \uparrow$ }

5.2. Relation prediction

The scenario of this subtask is that: given a pair of entities and a short text/mention indicating the correct relations, we compute the $\arg\max_{r\in R} Pr(r|h,t)Pr(r|m)$ to predict the best relations.

5.2.1. Dataset. We continue using the datasets mentioned in Section 5.1 to compare the performances among all the competing methods. But, as the words in relation mentions are additionally concerned the in this subtask, we also show the vocabulary size of relation mentions in each dataset in Table VI as follows, except for **WN-100K** and **FB-500K** which only contain triplets as beliefs, and the sizes of their vocabulary are null.

DATASET	NELL-50K	WN-100K	FB-500K	NELL-1M
#(ENTITIES)	29,904	38,696	14,951	82,691
#(RELATIONS)	233	11	1,345	218
#(VOCABULARY)	8,948	-	-	12,354
#(TRAINING EX.)	57,356	112,581	483,142	1,000,000
#(VALIDATING EX.)	10,710	5,218	50,000	24,864
#(TESTING EX.)	10,711	21,088	59,071	24,863

Table VI. Statistics of the datasets used for the relation prediction task.

5.2.2. Metric. We compare the performances between our models and other state-of-the-art approaches mentioned in Section 2.2 and 2.3, including *TransE* [Bordes et al. 2013], *TransM* [Fan et al. 2014], *TransH* [Wang et al. 2014b] and *JRME* [Fan et al. 2015], with the metrics as follows,

- —Average Rank: Each candidate relation will gain a score calculated by Equation (7). We sort them in ascent order and compare with the corresponding ground-truth belief. For each belief in the testing set, we get the rank of the correct relation. The average rank is an aggregative indicator, to some extent, to judge the overall performance on relation extraction of an approach.
- —*Hit@10*: Besides the average rank, scientists from the industrials concern more about the accuracy of extraction when selecting Top10 relations. This metric shows the proportion of beliefs that we predict the correct relation ranked in Top10.
- —Hit@1: It is a more strict metric that can be referred by automatic system, since it demonstrates the accuracy when just picking the first predicted relation in the sorted list.

Table VII. Performance of relation prediction on TransE, TransM, TransH, JRME and PBE evaluated by the metrics of Average Rank, Hit@10 and Hit@1 with **NELL-50K** dataset.

DATASET	NELL-50K			
METRIC	AVG. R.	HIT@10	HIT@1	
TransE [Bordes et al. 2013]	131.8 / 233	16.3%	3.0%	
TransM [Fan et al. 2014]	70.2 / 233	18.9%	4.3%	
TransH [Wang et al. 2014b]	46.3 / 233	20.0%	5.1%	
JRME [Fan et al. 2015]	6.2 / 233	87.8%	60.2%	
PBE	2.5 / 233	96.6%	78.3%	

Table VIII. Performance of relation prediction on TransE, TransM, TransH, JRME and PBE evaluated by the metrics of Average Rank, Hit@10 and Hit@1 with **WN-100K** dataset.

DATASET	WN-100K			
METRIC	AVG. R.	HIT@10	HIT@1	
TransE [Bordes et al. 2013]	3.8 / 11	98.3%	15.1%	
TransM [Fan et al. 2014]	4.6 / 11	97.5%	14.8%	
TransH [Wang et al. 2014b]	3.4 / 11	99.0%	19.3%	
JRME [Fan et al. 2015]	3.9 / 11	99.0%	15.9%	
PBE	2.0 / 11	99.1%	72.6%	

Table IX. Performance of relation prediction on TransE, TransM, TransH, JRME and PBE evaluated by the metrics of Average Rank, Hit@10 and Hit@1 with FB-500K dataset.

DATASET	FB-500K		
METRIC	AVG. R.	HIT@10	HIT@1
TransE [Bordes et al. 2013]	762.7 / 1,345	7.3%	1.9%
TransM [Fan et al. 2014]	402.3 / 1,345	13.4%	3.2%
TransH [Wang et al. 2014b]	79.5 / 1,345	39.2%	15.6%
JRME [Fan et al. 2015]	60.9 / 1,345	27.4%	7.2%
PBE	2.6 / 1,345	97.3%	66.7%

1:14 M. Fan et al.

Table X. Performance of relation prediction on TransE, TransM, TransH, JRME and PBE evaluated by the metrics of Average Rank, Hit@10 and Hit@1 with **NELL-1M** dataset.

DATASET	NELL-1M		
METRIC	AVG. R.	HIT@10	HIT@1
TransE [Bordes et al. 2013]	70.4 / 218	5.4%	0.4%
TransM [Fan et al. 2014]	65.5 / 218	18.7%	3.4%
TransH [Wang et al. 2014b]	62.9 / 218	26.8%	5.8%
JRME [Fan et al. 2015]	7.0 / 218	89.0%	54.5%
PBE	5.8 / 218	92.1%	65.0%

5.2.3. Performance. Table VII, VIII, IX and X illustrate the results of experiments on relaton prediction with **NELL-50K**, **WN-100K**, **FB-500K** and **NELL-1M** datasets, respectively. All of them show that *PBE* performs best compared with all the latest approaches including the state-of-the-art *JRME* [Fan et al. 2015]. The relative increments are

```
— NELL-50K: {Mean Rank: 59.7% ↑, Hit@10: 10.0% ↑, Hit@1: 30.0% ↑}; 
— WN-100K: { Mean Rank: 41.1% ↑, Hit@10: 0.1% ↑, Hit@1: 276.2% ↑ }; 
— FB-500K: { Mean Rank: 95.7% ↑, Hit@10: 148.2% ↑, Hit@1: 327.6% ↑ }; 
— NELL-1M: { Mean Rank: 20.6% ↑, Hit@10: 3.5% ↑, Hit@1: 19.3% ↑ }.
```

Moreover, the leading results of *PBE* and *JRME* on **NELL** datasets also inspire us that text mentions can contribute a lot on predicting the correct relations.

5.3. Triplet classification

Triplet classification is another inference related task proposed by Socher et al. [Socher et al. 2013] which focuses on searching a relation-specific threshold σ_r to identify whether a triplet $\langle h, r, t \rangle$ is plausible. If the probability of a testing triplet (h, r, t) computed by Pr(h|r,t)Pr(r|h,t)Pr(t|h,r) is below the relation-specific threshold σ_r , it is predicted as positive, otherwise negative.

5.3.1. Dataset. It is emphasized that the head or the tail entity can be randomly replaced with another one to produce a negative training example, but in order to build much tough validation and testing datasets, we constrain that the picked entity should once appear at the same position. For example, (Pablo Picaso, nationality, U.S.) is a potential negative example rather than the obvious nonsense (Pablo Picaso, nationality, Van Gogh), given a positive triplet (Pablo Picaso, nationality, Spain). Table XI shows the statistics of the standard datasets that we used for evaluating models on the triplet classification subtask.

DATASET	NELL-50K	WN-100K	FB-500K	NELL-1M
#(ENTITIES)	29,904	38,696	14,951	82,691
#(RELATIONS)	233	11	1,345	218
#(TRAINING EX.)	57,356	112,581	483,142	1,000,000
#(TC VALIDATING EX.)	21,420	10,436	100,000	49,728
#(TC TESTING EX.)	21,412	42,176	118,142	49,714

Table XI. Statistics of the datasets used for the triplet classification task.

- $\it 5.3.2.$ Metric. We use three metrics , i.e. Classification Accuracy, Precision-recall Curve and Area Under Curve (AUC), to measure the performances among the competing methods.
- *Classification Accuracy*: We sum up the correctness of each triplet $\langle h, r, t \rangle$ via comparing the probability of the triplet and the relation-specific threshold σ_r , which can be

searched via maximizing the classification accuracy on the validation triplets which belong to the relation r.

- *Precision-recall Curve*: It measures the global performance of classification by sorting all the triplets based on their estimated probability. We consider the positive testing triplets and draw the precision-recall curve for each approach.
- —Area Under Curve (AUC): The AUC is a commonly used evaluation metric for binary classification problems like predicting a Buy or Sell decision (binary decision). The interpretation here is that given a random positive triplet and a negative triplet, the AUC gives the proportion of the time we guess which is which correctly. It is less affected by sample balance than accuracy. A perfect model will score an AUC of 1.0, while random guessing will score an AUC of around 0.5, a meager 50% chance on each other.

Table XII. The accuracy of triplet classification compared among several latest approaches: *PBE*, *TransH*, *TransM* and *TransE*.

DATASET	NELL-50K	WN-100K	FB-500K	NELL-1M
METRIC	ACC.	ACC.	ACC.	ACC.
TransE [Bordes et al. 2013]	80.5%	64.2%	79.9%	64.0%
TransM [Fan et al. 2014]	82.0%	57.2%	85.8%	64.8%
TransH [Wang et al. 2014b]	83.6%	59.5%	87.7%	67.0%
PBE	90.2%	67.8%	92.6%	86.2%

Table XIII. The AUC of triplet classification compared among several latest approaches: *PBE*, *TransH*, *TransM* and *TransE*.

DATASET	NELL-50K	WN-100K	FB-500K	NELL-1M
METRIC	AUC	AUC	AUC	AUC
TransE [Bordes et al. 2013]	0.623	0.674	0.645	0.547
TransM [Fan et al. 2014]	0.683	0.610	0.772	0.558
TransH [Wang et al. 2014b]	0.681	0.613	0.744	0.596
PBE	0.942	0.786	0.936	0.786

5.3.3. Performance. We use the best combination of parameter settings in the entity inference task: $d=100,\,\gamma=0.01,\,norm=L_2$ to generate the entity and relation embeddings, and learn the best classification threshold σ_r for each relation r. Compared with several of the latest approaches, i.e. TransH [Wang et al. 2014b], TransM [Fan et al. 2014] and TransE [Bordes et al. 2013], the proposed PBE approach still outperforms them within the metrics of Classification Accuracy (ACC.) and Area Under Curve (AUC), as shown in Table XII and XIII. We also draw the precision-recall curves which indicate the capability of global discrimination by ranking the distance of all the testing triplets, and Figure 2, 3, 4 and 5 can intuitively show that PBE performs much better than the other approaches.

Compared with several of the latest approaches, i.e. TransH [Wang et al. 2014b], TransM [Fan et al. 2014] and TransE [Bordes et al. 2013], the proposed PBE approach outperforms with the relative improvements that

```
— NELL-50K: {Accuracy: 7.9% ↑, AUC: 37.9% ↑};

— WN-100K: {Accuracy: 5.6% ↑, AUC: 16.6% ↑};

— FB-500K: {Accuracy: 5.6% ↑, AUC: 21.2% ↑};

— NELL-1M: {Accuracy: 28.6% ↑, AUC: 31.8% ↑}.
```

1:16 M. Fan et al.

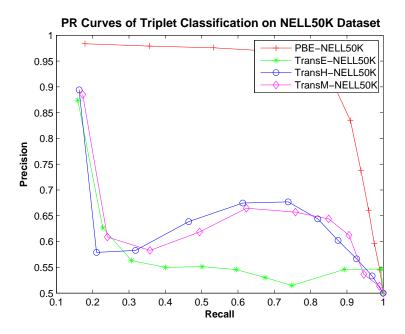


Fig. 2. The precision-recall curves for triplet classification of PBE, TransH, TransM and TransE on **NELL-50K** dataset.

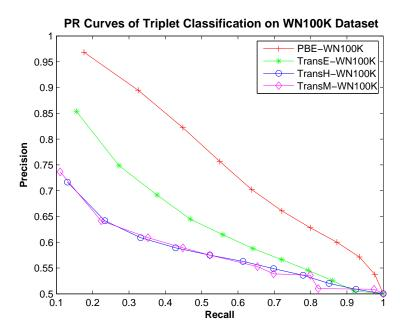


Fig. 3. The precision-recall curves for triplet classification of PBE, TransH, TransM and TransE on $\mathbf{WN-100K}$ dataset.

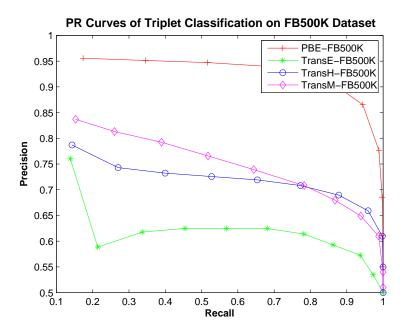


Fig. 4. The precision-recall curves for triplet classification of PBE, TransH, TransM and TransE on ${\bf FB-500K}$ dataset.

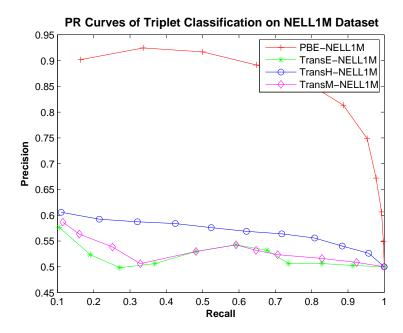


Fig. 5. The precision-recall curves for triplet classification of PBE, TransH, TransM and TransE on $\mathbf{NELL-1M}$ dataset.

ACM Transactions on Knowledge Discovery from Data, Vol. 9, No. 4, Article 1, Publication date: August 2015.

1:18 M. Fan et al.

6. CONCLUSION

We challenge the problem of embedding beliefs which both contain structured knowledge and unstructured free texts and propose an elegant probabilistic model to tackle this issue at the first attempt by measuring the probability of a given belief $\langle h, r, t, m \rangle$. To efficiently learn the embeddings for each entity, relation, and word in mentions, we also adopt the negative sampling technique to transform the original model and display the algorithm based on stochastic gradient descend (SGD) to search the optimal solution. Extensive experiments on knowledge population including *entity inference*, relation prediction and triplet classification show that our approach achieves significant improvement on three large-scale repositories, compared with state-of-the-art methods. You can access to all the datasets through the publish link of OneDrive: http://ldrv.ms/1IDwZAR.

We are pleased to see further improvements of the proposed model, which leaves open promising directions for the future work, such as taking advantage of the probabilistic belief embeddings to enhance the studies of text summarization and opendomain question answering.

Acknowledgement

The paper is dedicated to all the members of CSLT¹⁰ and Proteus Group ¹¹. It was supported by National Program on Key Basic Research Project (973 Program) under Grant 2013CB329304 and National Science Foundation of China (NSFC) under Grant No. 61373075, when the first author was a joint-supervision Ph.D. candidate of Tsinghua University and New York University.

 $^{^{10} {\}rm http:/\!/cslt.riit.tsinghua.edu.cn\!/}$

¹¹http://nlp.cs.nyu.edu/index.shtml

1:20 M. Fan et al.

REFERENCES

Kurt Bollacker, Robert Cook, and Patrick Tufts. 2007. Freebase: A shared database of structured general human knowledge. In AAAI, Vol. 7. 1962–1963. http://www.aaai.org/Papers/AAAI/2007/AAAI07-355.pdf

- Kurt Bollacker, Colin Evans, Praveen Paritosh, Tim Sturge, and Jamie Taylor. 2008. Freebase: a collaboratively created graph database for structuring human knowledge. In *Proceedings of the 2008 ACM SIGMOD international conference on Management of data*. ACM, 1247–1250. http://dl.acm.org/citation.cfm?id=1376746
- Antoine Bordes, Xavier Glorot, Jason Weston, and Yoshua Bengio. 2014. A semantic matching energy function for learning with multi-relational data. *Machine Learning* 94, 2 (2014), 233–259. http://link.springer.com/article/10.1007/s10994-013-5363-6
- Antoine Bordes, Nicolas Usunier, Alberto Garcia-Duran, Jason Weston, and Oksana Yakhnenko. 2013. Translating embeddings for modeling multi-relational data. In *Advances in Neural Information Processing Systems*. 2787–2795.
- Antoine Bordes, Jason Weston, Ronan Collobert, Yoshua Bengio, and others. 2011. Learning Structured Embeddings of Knowledge Bases.. In AAAI. http://www.aaai.org/ocs/index.php/AAAI/AAAI11/paper/viewPDFInterstitial/3659/3898
- Andrew Carlson, Justin Betteridge, Bryan Kisiel, Burr Settles, Estevam R. Hruschka Jr., and Tom M. Mitchell. 2010a. Toward an Architecture for Never-Ending Language Learning. In *Proceedings of the Twenty-Fourth Conference on Artificial Intelligence (AAAI 2010)*.
- Andrew Carlson, Justin Betteridge, Bryan Kisiel, Burr Settles, Estevam R. Hruschka Jr., and Tom M. Mitchell. 2010b. Toward an Architecture for Never-Ending Language Learning. In *Proceedings of the Twenty-Fourth Conference on Artificial Intelligence (AAAI 2010)*.
- Miao Fan, Kai Cao, Yifan He, and Ralph Grishman. 2015. Jointly Embedding Relations and Mentions for Knowledge Population. arXiv preprint arXiv:1504.01683 (2015).
- Miao Fan, Deli Zhao, Qiang Zhou, Zhiyuan Liu, Thomas Fang Zheng, and Edward Y. Chang. 2014. Distant Supervision for Relation Extraction with Matrix Completion. In *Proceedings of the 52nd Annual Meeting of the Association for Computational Linguistics (Volume 1: Long Papers)*. Association for Computational Linguistics, Baltimore, Maryland, 839–849. http://www.aclweb.org/anthology/P14-1079
- Miao Fan, Qiang Zhou, Emily Chang, and Thomas Fang Zheng. 2014. Transition-based Knowledge Graph Embedding with Relational Mapping Properties. In *Proceedings of the 28th Pacific Asia Conference on Language, Information, and Computation*. 328–337.
- Miao Fan, Qiang Zhou, and Thomas Fang Zheng. 2015. Learning Embedding Representations for Knowledge Inference on Imperfect and Incomplete Repositories. arXiv preprint arXiv:1503.08155 (2015).
- Miao Fan, Qiang Zhou, Thomas Fang Zheng, and Ralph Grishman. 2015. Probabilistic Belief Embedding for Knowledge Base Completion. arXiv preprint arXiv:1505.02433 (2015).
- Matt Gardner, Partha Pratim Talukdar, Bryan Kisiel, and Tom M. Mitchell. 2013. Improving Learning and Inference in a Large Knowledge-Base using Latent Syntactic Cues.. In *EMNLP*. ACL, 833–838. http://dblp.uni-trier.de/db/conf/emnlp/emnlp2013.html#GardnerTKM13
- Ralph Grishman. 1997. Information Extraction: Techniques and Challenges. In *International Summer School on Information Extraction: A Multidisciplinary Approach to an Emerging Information Technology (SCIE '97)*. Springer-Verlag, London, UK, UK, 10–27. http://dl.acm.org/citation.cfm?id=645856.669801
- Zhou GuoDong, Su Jian, Zhang Jie, and Zhang Min. 2005. Exploring Various Knowledge in Relation Extraction. In *Proceedings of the 43rd Annual Meeting on Association for Computational Linguistics (ACL '05)*. Association for Computational Linguistics, Stroudsburg, PA, USA, 427–434. DOI:http://dx.doi.org/10.3115/1219840.1219893
- Raphael Hoffmann, Congle Zhang, Xiao Ling, Luke Zettlemoyer, and Daniel S Weld. 2011. Knowledge-based weak supervision for information extraction of overlapping relations. In *Proceedings of the 49th Annual Meeting of the Association for Computational Linguistics: Human Language Technologies-Volume 1*. Association for Computational Linguistics, 541–550.
- Rodolphe Jenatton, Nicolas Le Roux, Antoine Bordes, Guillaume Obozinski, and others. 2012. A latent factor model for highly multi-relational data.. In NIPS. 3176–3184.
- Nanda Kambhatla. 2004. Combining lexical, syntactic, and semantic features with maximum entropy models for extracting relations. In *Proceedings of the ACL 2004 on Interactive poster and demonstration sessions*. Association for Computational Linguistics, 22.
- Graham Klyne and Jeremy J Carroll. 2005. Resource Description Framework (RDF): Concepts and Abstract Syntax. W3C Recommendation (2005).

- Ni Lao and William W Cohen. 2010. Relational retrieval using a combination of path-constrained random walks. *Machine learning* 81, 1 (2010), 53–67.
- Ni Lao, Tom Mitchell, and William W. Cohen. 2011. Random Walk Inference and Learning in A Large Scale Knowledge Base. In *Proceedings of the 2011 Conference on Empirical Methods in Natural Language Processing*. Association for Computational Linguistics, Edinburgh, Scotland, UK., 529–539. http://www.aclweb.org/anthology/D11-1049
- Tomas Mikolov, Ilya Sutskever, Kai Chen, Greg S Corrado, and Jeff Dean. 2013. Distributed Representations of Words and Phrases and their Compositionality. In *Advances in Neural Information Processing Systems* 26, C.J.C. Burges, L. Bottou, M. Welling, Z. Ghahramani, and K.Q. Weinberger (Eds.). 3111–3119
- George A. Miller. 1995. WordNet: a Lexical Database for English. Commun. ACM 38, 11 (1995), 39-41.
- Mike Mintz, Steven Bills, Rion Snow, and Dan Jurafsky. 2009. Distant supervision for relation extraction without labeled data. In *Proceedings of the Joint Conference of the 47th Annual Meeting of the ACL and the 4th International Joint Conference on Natural Language Processing of the AFNLP: Volume 2-Volume 2*. Association for Computational Linguistics, 1003–1011.
- T. Mitchell, W. Cohen, E. Hruschka, P. Talukdar, J. Betteridge, A. Carlson, B. Dalvi, M. Gardner, B. Kisiel, J. Krishnamurthy, N. Lao, K. Mazaitis, T. Mohamed, N. Nakashole, E. Platanios, A. Ritter, M. Samadi, B. Settles, R. Wang, D. Wijaya, A. Gupta, X. Chen, A. Saparov, M. Greaves, and J. Welling. 2015. Never-Ending Learning. In Proceedings of the Twenty-Ninth AAAI Conference on Artificial Intelligence (AAAI-15)
- J. Ross Quinlan and R. Mike Cameron-Jones. 1993. FOIL: A Midterm Report. In Proceedings of the European Conference on Machine Learning (ECML '93). Springer-Verlag, London, UK, UK, 3–20. http://dl.acm.org/ citation.cfm?id=645323.649599
- Sebastian Riedel, Limin Yao, and Andrew McCallum. 2010. Modeling relations and their mentions without labeled text. In *Machine Learning and Knowledge Discovery in Databases*. Springer, 148–163.
- Sunita Sarawagi. 2008. Information extraction. Foundations and trends in databases 1, 3 (2008), 261-377.
- Richard Socher, Danqi Chen, Christopher D Manning, and Andrew Ng. 2013. Reasoning With Neural Tensor Networks for Knowledge Base Completion. In *Advances in Neural Information Processing Systems*. 926–934
- Mihai Surdeanu, Julie Tibshirani, Ramesh Nallapati, and Christopher D Manning. 2012. Multi-instance multi-label learning for relation extraction. In *Proceedings of the 2012 Joint Conference on Empirical Methods in Natural Language Processing and Computational Natural Language Learning*. Association for Computational Linguistics, 455–465.
- Ilya Sutskever, Ruslan Salakhutdinov, and Joshua B Tenenbaum. 2009. Modelling Relational Data using Bayesian Clustered Tensor Factorization.. In NIPS. 1821–1828.
- Zhen Wang, Jianwen Zhang, Jianlin Feng, and Zheng Chen. 2014a. Knowledge Graph and Text Jointly Embedding. In *Proceedings of the 2014 Conference on Empirical Methods in Natural Language Processing (EMNLP)*. Association for Computational Linguistics, 1591–1601. http://aclweb.org/anthology/D14-1167
- Zhen Wang, Jianwen Zhang, Jianlin Feng, and Zheng Chen. 2014b. Knowledge Graph Embedding by Translating on Hyperplanes. In *Proceedings of the Twenty-Eighth AAAI Conference on Artificial Intelligence, July 27 -31, 2014, Québec City, Québec, Canada.* 1112–1119. http://www.aaai.org/ocs/index.php/AAAI/AAAI14/paper/view/8531
- Robert West, Evgeniy Gabrilovich, Kevin Murphy, Shaohua Sun, Rahul Gupta, and Dekang Lin. 2014. Knowledge Base Completion via Search-Based Question Answering. In WWW. http://www.cs.ubc.ca/~murphyk/Papers/www14.pdf
- Jason Weston, Antoine Bordes, Oksana Yakhnenko, and Nicolas Usunier. 2013. Connecting Language and Knowledge Bases with Embedding Models for Relation Extraction. In *Proceedings of the 2013 Conference on Empirical Methods in Natural Language Processing*. Association for Computational Linguistics, Seattle, Washington, USA, 1366–1371. http://www.aclweb.org/anthology/D13-1136
- Dmitry Zelenko, Chinatsu Aone, and Anthony Richardella. 2003. Kernel methods for relation extraction. *The Journal of Machine Learning Research* 3 (2003), 1083–1106.